

DESIGN FOR ALL BATHROOM ACCESSORIES

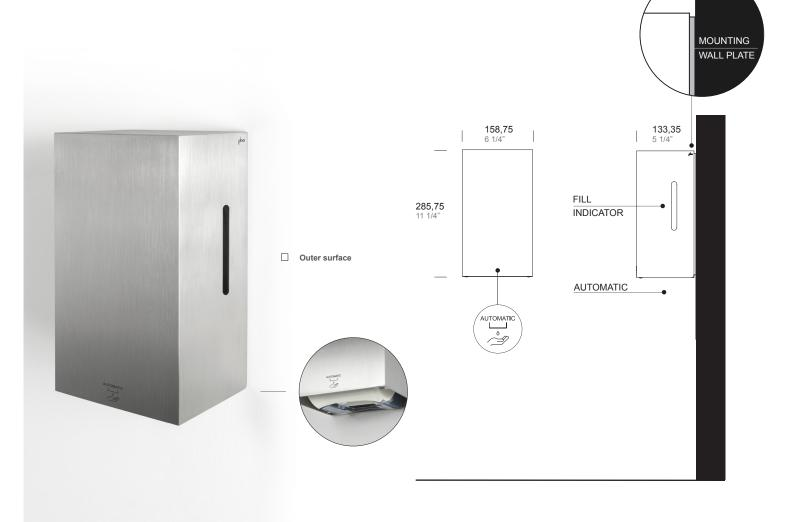
This product contributes to LEED® credit

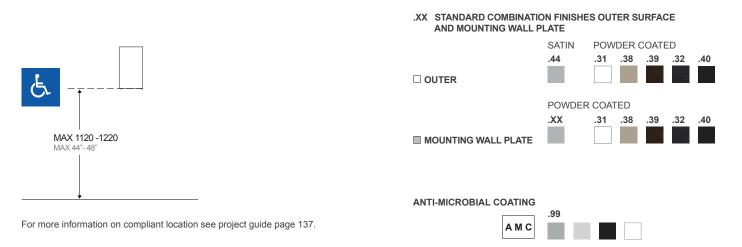


ITEM

GBA.108.0002. xx GBA.108.0ESD.00

D2. xxAUTOMATIC SOAP DISPENSER - SURFACE MOUNTED**SD.00**REMOVABLE TOUCHLESS SOAP DISPENSER - NOT INCLUDED





The manufacturer reserves the right to alter, improve and discontinue any features of the product [make changes and improvements in designs and dimensions] without notice.

This product contributes to LEED® credit



SPECIFICATION:

Surface mounted stainless steel cover for touchless soap dispenser. Overall dimensions 11-1/4" (H) x 6-1/4" (W) and 5-1/4" total projection from wall.

Welded cover with beautiful non-rounded design made with 5/64" (2 mm) thick type 316L stainless steel and wall plate made with 5/32" (4 mm) thick type 316L stainless steel. Exposed surfaces have satin finish.

Touchless liquid soap dispenser (sold separately) shall be item GBA.108.0ESD.

OPERATION:

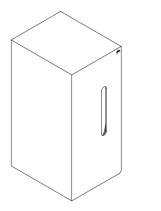
The side fill indicator shows how much product is remaining in the dispenser. To refill it, open the cover by lifting and pulling forward, rotating it. Then, using the provided plastic key open the touchless dispenser and open the cap to refill the container. The plastic container can be removed and re-installed for quick and easy refilling of up to 0,13 US gal (0,5 L) of liquid soap.

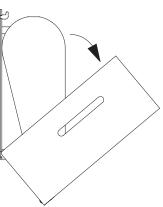
INSTALLATION:

Open the dispenser cover, use the wall plate as template to mark holes in desired mounting location and secure with provided fixing screws and plugs. Then attach the touchless dispenser into the cover with provided adhesive strips.

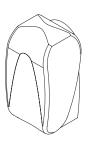
NOTE:

On the satin finish, possible differences in the brushing are the result of the manufacturing process and must be considered acceptable. Minimal welding discontinuities must be considered acceptable.





REMOVABLE TOUCHLESS SOAP DISPENSER



REMOVABLE TOUCHLESS SOAP DISPENSER NOT INCLUDED ITEM

GBA.108.0ESD.00